Product datasheet

PLAT TECH

PT106040TE40930DW



PLAT TECH G1 600X600 4000 IP40 930 DALI

Description:

LAMP recessed PLAT TECH luminaire. Accessories available for other installations. Made of matt white steel with a black polycarbonate tech reflector to control light distribution and reduce glare UGR<13. Model for MID-POWER LED, 3000K colour temperature and CRI 90. DALI control gear included. IP40 rating (non-LAMP recessed part) and IP20 rating (LAMP recessed part), IK07. Insulation class I. Photobiological safety group 0. Lifetime: 72.000h L80 B10. White finished.



Dimensions: 595 x 595 x 13 mm

Installation: Recessed

TECHNICAL SPECIFICATIONS:

Light output: 3.262 lm °K: 3000 Plum: 30,9W CRI: 90 Efficacy: 105,6 lm/w R9: 67 UGR: <13 MacAdam: 3

Type: MID POWER LED Power Supply: 220-240V 50/60Hz LED Lifetime: 72.000 L80 B10 (Ta=25°C) Gear: Adjustable DALI

Power:

Light output tolerance +/- 10%

























CUSTOM MADE OPTIONS:















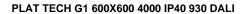




Data according to regulations 2019/2020/EU and 2019/2015/EU

PLAT TECH



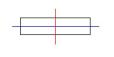


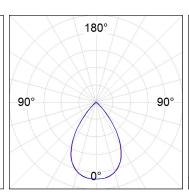



PHOTOMETRIC DATA:

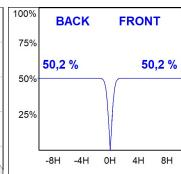
PT106040TE40930DW η = 100% Imax = 881 cd/klm UTE: 1,00A

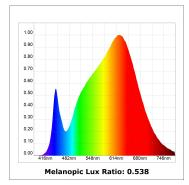
CIE: 90 100 100 100 100

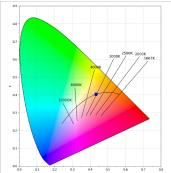


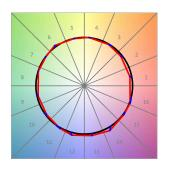


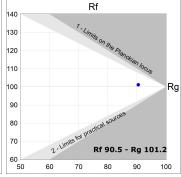












Product datasheet

PLAT TECH



ACCESORIES:

Assembly



Product code: Description:

PLREFR060 PLAT ACC. FRAME REC 600X600MM WH.



Product code: PLSFFR060

Description:

PLAT ACC. FRAME SUR 600X600MM WH.

ACCESORIES:

Suspension



Product code:

Description:

PLSUWI1500 PLAT G3 ACC. SUSP KIT