LAMPTUB 60 SUSPENDED TRACK

L61ST168LOOP927DW



LTUB60 SUT 1680 2500 VWW OPAL DALI WH

Description:

Finish:

Dimensions:

Lamptub 60 model from LAMP to be installed on a suspended rail. Made of recycled aluminium extrusion with circular section of 60mm and length of 1680mm, with opal polycarbonate diffuser. Model for MID-POWER LED, with colour temperature 2700K with CRI90. Built-in electronic DALI control gear. With IP20, IK07 degree of protection. Insulation class II. Group 0 photobiological safety. Lifetime: 72.000h L80 B10. Compatible with Lamp Nomadic system. Available finishes: White (RAL 9010), Black (RAL 9011), Wellbeing and BeSocial palette.

Weight: 3.980 g



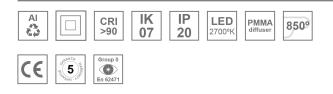
Installation: 3-Circuit track

Matte white RAL 9010 s: 1.687 x 67 x 80 mm

TECHNICAL SPECIFICATIONS:

| Light output: | 1.433 lm | ⁰K : | 2700 |
|---------------|--------------------------|---------------|------------------|
| Plum: | 16,9W | CRI : | 90 |
| Efficacy: | 84,8 lm/w | R9 : | 57 |
| Туре: | MID POWER LED | MacAdam: | 3 |
| LED Lifetime: | 72.000 L80 B10 (Ta=25ºC) | Power Supply: | 220-240V 50/60Hz |
| Power: | 14.9W | Gear: | Adjustable DALI |

Light output tolerance +/- 10%



CUSTOM MADE OPTIONS:



Worktitude for light

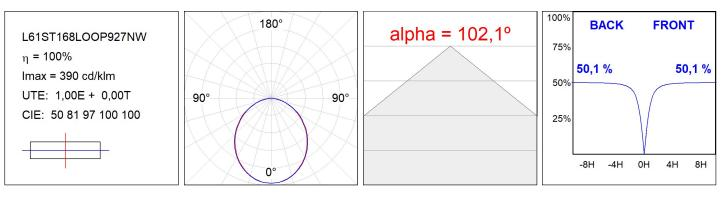
LAMPTUB 60 SUSPENDED TRACK

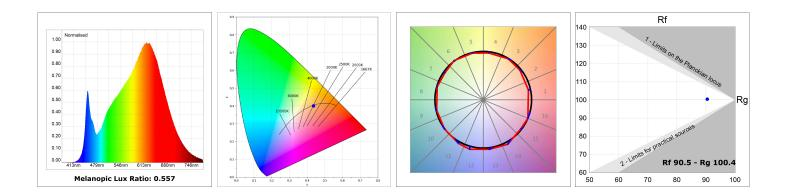
L61ST168LOOP927DW

LTUB60 SUT 1680 2500 VWW OPAL DALI WH



PHOTOMETRIC DATA :





LAMPTUB 60 SUSPENDED TRACK

ACCESORIES :

Assembly



Product code: L6SUECB

Description: LTUB60 ACC. SUR END COVER BK.



Product code: L6SUECW

Description: LTUB60 ACC. SUR END COVER WH.

Worktitude for light



Product code: L6SUECW3

Description: LTUB60 ACC. SUR END COVER WE.



Product code: L6SUECW4

Description: LTUB60 ACC. SUR END COVER BS.