# LAMPTUB 60 SURF. CEILING ROSE

# Worktitude for light

#### L61SS084MOOP927D3

#### LTUB60 SU SF 840 2400 VWW OPAL DALI WE

#### Description:

Surface mounted luminaire Lamptub 60 from LAMP. Made of recycled aluminium extrusion with circular section of 60mm and length of 840mm, with opal polycarbonate diffuser. Model for MID-POWER LED, with colour temperature 2700K with CRI90. Built-in electronic DALI control gear. With IP40, IK07 degree of protection. Insulation class I / II. Group 0 photobiological safety. Lifetime: 72.000h L80 B10. Compatible with Lamp Nomadic system. Available finishes: White (RAL 9010), Black (RAL 9011), Wellbeing and BeSocial palette.



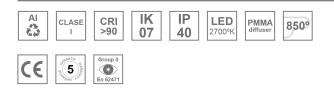
Finish: Palette WELLBEING - 3 TEXTURED

Installation: Suspended

#### **TECHNICAL SPECIFICATIONS:**

Light output:	1.468 lm	⁰K :	2700
Plum:	17,8W	CRI :	90
Efficacy:	82,4 lm/w	R9 :	57
Туре:	MID POWER LED	MacAdam:	3
LED Lifetime:	72.000 L80 B10 (Ta=25⁰C)	Power Supply:	220-240V 50/60Hz
Power:	15.1W	Gear:	Adjustable DALI

#### Light output tolerance +/- 10%



## **CUSTOM MADE OPTIONS:**

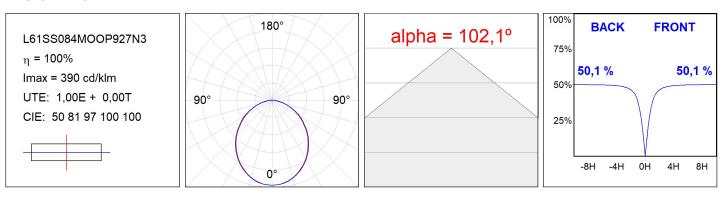


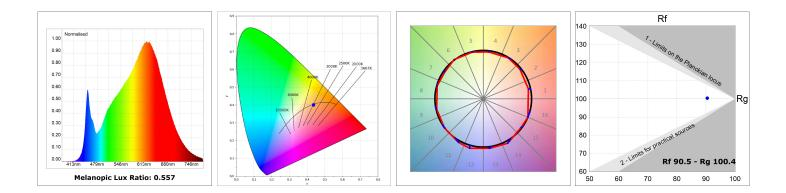
## LAMPTUB 60 SURF. CEILING ROSE

L61SS084MOOP927D3

LTUB60 SU SF 840 2400 VWW OPAL DALI WE







LAMP reserves the right to change the technical specifications of their products. These changes will allow the continual improvement of the products and will also ensure the conformity to current legal changes. Updated information is always available in our website www.lamp.es

Worktitude for light

# LAMPTUB 60 SURF. CEILING ROSE

## ACCESORIES :

### Assembly



Product code: L6SUECB

Description: LTUB60 ACC. SUR END COVER BK.



Product code: L6SUECW

Description: LTUB60 ACC. SUR END COVER WH.

Worktitude for light



Product code: L6SUECW3

Description: LTUB60 ACC. SUR END COVER WE.



Product code: L6SUECW4

Description: LTUB60 ACC. SUR END COVER BS.