LAMPTUB 60 SUSP. CEILING ROSE



L61SE112MOTE930D4



- LTUB60 SU RE 1120 2960 9WW TECH DA BS

Description:

""""""Surface-mounted luminaire, model LAMPTUB 60 TECH by LAMP. Made of 80% recycled aluminium extrusion, with circular section of 60mm and length 1120 mm, with matt black reflector ULTRA COMFORT and optics for light distribution control and low glare UGR<16. Model for MID-POWER LED, with colour temperature 3000K and CRI90. Built-in electronic DALI wiring. With IP20, IK07 degree of protection. Insulation class I/II. Photobiological safety group 0. Lifetime:50000 L90 B10 Available finishes: White (RAL 9010), Black (RAL 9011), Wellbeing and BeSocial palette.""" "" "



Finish: Palette BE SOCIAL - 4 TEXTURED

Dimensions: 1.120 x 67 x 80 mm

Installation: Suspended

TECHNICAL SPECIFICATIONS:

 Light output:
 1.680 lm
 °K:
 3000

 Plum:
 17,8W
 CRI:
 90

 Efficacy:
 94,4 lm/w
 R9:
 61

 UGR:
 <16</td>
 MacAdam:
 3

 Type:
 MID POWER LED
 Power Supply:
 220-240V 50/60Hz

 LED Lifetime:
 50.000 L90 B10 (Ta=25°C)
 Gear:
 Adjustable DALI

Power: 14W

Light output tolerance +/- 10%

CUSTOM MADE OPTIONS:



















LAMPTUB 60 SUSP. CEILING ROSE

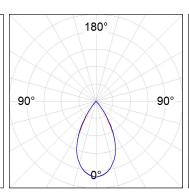



L61SE112MOTE930D4

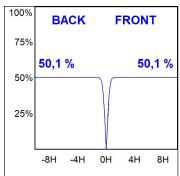
LTUB60 SU RE 1120 2960 9WW TECH DA BS

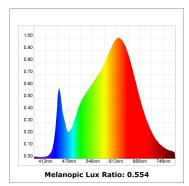
PHOTOMETRIC DATA:

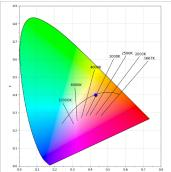
L61SE112MOTE930D4 η = 100% lmax = 1305 cd/klmUTE: CIE: 98 100 100 100 100

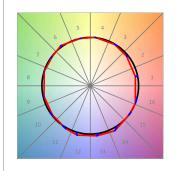


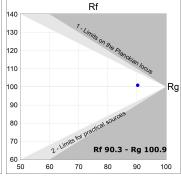












LAMPTUB 60 SUSP. CEILING ROSE



ACCESORIES:

Assembly



Product code:

L6SUECB



LTUB60 ACC. SUR END COVER BK.



Product code:

L6SUECW

Description:

LTUB60 ACC. SUR END COVER WH.



Product code:

L6SUECW3

Description:

LTUB60 ACC. SUR END COVER WE.



Product code:

L6SUECW4

Description:

LTUB60 ACC. SUR END COVER BS.