# **KOMBIC 100 SUT**



K11ST2523RW840DMB

- KOM 100 SUT 2500 IP23 NW RF WFL DA MA/BK

Description:

Finish: Matte black RAL 9011

Weight: 712 g

Installation: Suspended

# **TECHNICAL SPECIFICATIONS:**

 Light output:
 2.184 lm
 %:
 4000

 Plum:
 20W
 CRI:
 80

 Efficacy:
 109,2 lm/w
 MacAdam:
 3

 Type:
 COB
 Power Supply:
 220-240V 50/60Hz

 LED Lifetime:
 50.000 L80 B10 (Ta=25°C)
 Gear:
 Adjustable DALI

Power: 19W

Light output tolerance +/- 10%

EPD

# **KOMBIC 100 SUT**



K11ST2523RW840DMB

# KOM 100 SUT 2500 IP23 NW RF WFL DA MA/BK

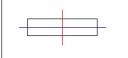
## **PHOTOMETRIC DATA:**

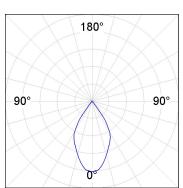
K11ST2523RW840DMB  $\eta$  = 100%

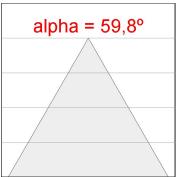
lmax = 1215 cd/klm

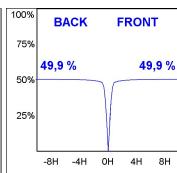
UTE: 1,00A

CIE: 94 97 99 100 100









Data according to regulations 2019/2020/EU and 2019/2015/EU