## **KOMBIC 100 SUT**



K11ST2523RW830NWB

- KOMBIC 100 SUT 2500 IP23 WW RF WFL WH/BK

Description:

Finish: Matte white RAL 9010

Weight: 502 g

TECHNICAL SPECIFICATIONS:

Installation: Suspended

 Light output:
 2.081 lm
 %:
 3000

 Plum:
 21,6W
 CRI:
 80

 Efficacy:
 96,3 lm/w
 MacAdam:
 3

**Type:** COB **Power Supply:** 220-240V 50/60Hz

LED Lifetime: 50.000 L80 B10 (Ta=25°C) Gear: Electronic

Power: 19W

Light output tolerance +/- 10%



## **KOMBIC 100 SUT**



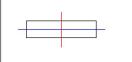
K11ST2523RW830NWB

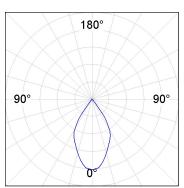
## KOMBIC 100 SUT 2500 IP23 WW RF WFL WH/BK

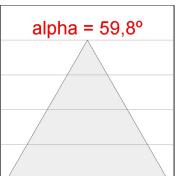
## **PHOTOMETRIC DATA:**

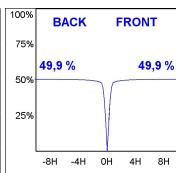
$$\label{eq:continuity} \begin{split} &\text{K11ST2523RW830NWB} \\ &\eta = 100\% \\ &\text{Imax} = 1215 \text{ cd/klm} \\ &\text{UTE: } 1,00\text{A} \end{split}$$

CIE: 94 97 99 100 100









Data according to regulations 2019/2020/EU and 2019/2015/EU