# **KOMBIC 100 SURFACE**



K11SF2523RF830DMB

- KOMBIC 100 SF 2500 IP23 WW RF FL DA M/B

**Description:** 

Finish: metalized polycarbonate mate

Weight: 712 g

Installation: Surface

# **TECHNICAL SPECIFICATIONS:**

Light output: 2.208 lm °K: 3000 Plum: 20W CRI: 80 Efficacy: 104,1 lm/w R9: 80 UGR: <19 3 MacAdam:

 Type:
 COB
 Power Supply:
 220-240V 50/60Hz

 LED Lifetime:
 50.000 L70 B10 (Ta=25°C)
 Gear:
 Adjustable DALI

Power: 19W

Light output tolerance +/- 10%

EPD

# **KOMBIC 100 SURFACE**

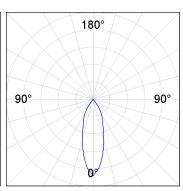


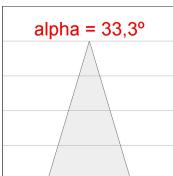
K11SF2523RF830DMB

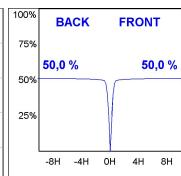
KOMBIC 100 SF 2500 IP23 WW RF FL DA M/B

### **PHOTOMETRIC DATA:**

K11SF2523RF830DMB  $\eta$  = 100% Imax = 2200 cd/klm UTE: CIE: 98 99 100 100 100







# **KOMBIC 100 SURFACE**



ACCESORIES:

Suspension



Product code:

K11SUADLATBK

Description: Product code:

KOMBIC 100 SF ADAPT. LATERAL CABLE BK

**Product code:**K11SUADLATWH

Description:

KOMBIC 100 SF ADAPT. LATERAL CABLE WH