# **KOMBIC 100 SURFACE**



K11SF2023RF940NWB

KOMBIC 100 SF 2000 IP23 9NW RF FL WH/BK

Description:

Finish: Matte white RAL 9010

Weight: 502 g

Installation: Surface

# **TECHNICAL SPECIFICATIONS:**

Light output: 2.019 lm °K: 4000 Plum: 21,6W CRI: 90 Efficacy: 93,4 lm/w R9: 65 UGR: <19 3

MacAdam: Type: СОВ 220-240V 50/60Hz

LED Lifetime: 50.000 L70 B10 (Ta=25°C) Gear: Electronic

Power Supply:

Power: 13W

Light output tolerance +/- 10%

**EPD** 

# **KOMBIC 100 SURFACE**



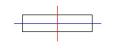
K11SF2023RF940NWB

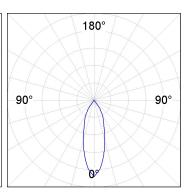
# KOMBIC 100 SF 2000 IP23 9NW RF FL WH/BK

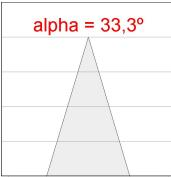
### **PHOTOMETRIC DATA:**

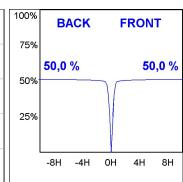
K11SF2023RF940NWB  $\eta = 100\%$   $Imax = 2200 \ cd/kIm$  UTE:

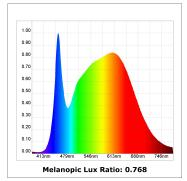
CIE: 98 99 100 100 100

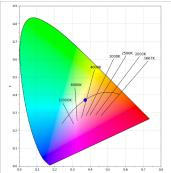


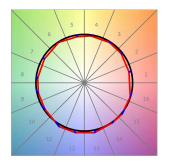


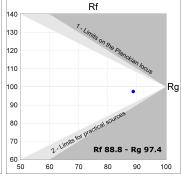












# **KOMBIC 100 SURFACE**



ACCESORIES:

Suspension



Product code: K11SUADLATBK

Description:

KOMBIC 100 SF ADAPT. LATERAL CABLE BK



Product code: K11SUADLATWH Description:

KOMBIC 100 SF ADAPT. LATERAL CABLE WH