KOMBIC 100 DOWNLIGHT



K11RD2023RW830DMW

- KOMBIC 100 RD 2000 IP23 WW RF WFL DA M/W



Description:

Finish: metalized polycarbonate mate

Weight: 382 g

Installation: Recessed

TECHNICAL SPECIFICATIONS:

 Light output:
 1.538 lm
 °K:
 3000

 Plum:
 14,2W
 CRI:
 80

 Efficacy:
 108,3 lm/w
 MacAdam:
 3

 UGR:
 <19</td>
 Power Supply:
 220-240V 50/60Hz

 Type:
 COB
 Gear:
 Adjustable DALI

LED Lifetime: 50.000 L80 B10 (Ta=25°C)

Power: 13W

Light output tolerance +/- 10%



KOMBIC 100 DOWNLIGHT

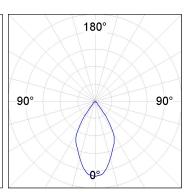


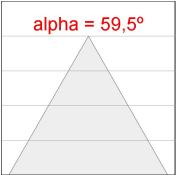
K11RD2023RW830DMW

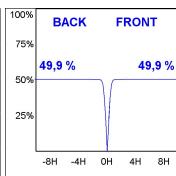
KOMBIC 100 RD 2000 IP23 WW RF WFL DA M/W

PHOTOMETRIC DATA:

K11RD2023RW830DMW η = 100% Imax = 1293 cd/klm UTE: CIE: 99 100 100 100 100







Data according to regulations 2019/2020/EU and 2019/2015/EU