KOMBIC 100 DOWNLIGHT



K11RD2023RF940DBB

- KOMBIC 100 RD 2000 IP23 9NW RF FL DA B/B

Description:

Finish: Matte black RAL 9011

Weight: 382 g

Installation: Recessed

TECHNICAL SPECIFICATIONS:

Light output: 1.903 lm °K: 4000 Plum: 20,3W CRI: 90 Efficacy: 93,7 lm/w 65 R9: UGR: <19 3 MacAdam:

 Type:
 COB
 Power Supply:
 220-240V 50/60Hz

 LED Lifetime:
 50.000 L80 B10 (Ta=25°C)
 Gear:
 Adjustable DALI

Power: 19W

Light output tolerance +/- 10%

1P 20 INT 23 EXT

EPD

KOMBIC 100 DOWNLIGHT



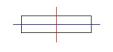
K11RD2023RF940DBB

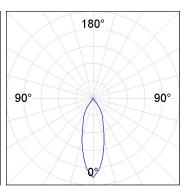
KOMBIC 100 RD 2000 IP23 9NW RF FL DA B/B

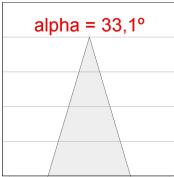
PHOTOMETRIC DATA:

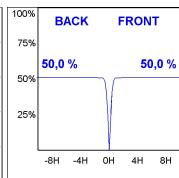
K11RD2023RF940DBB $\eta = 100\%$ Imax = 2279 cd/klm UTE:

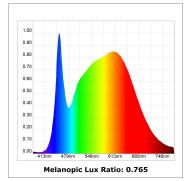
CIE: 100 100 100 100 100

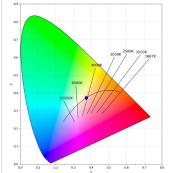


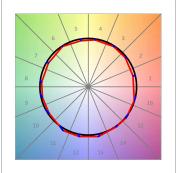


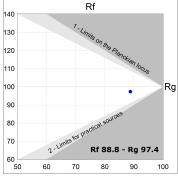












Data according to regulations 2019/2020/EU and 2019/2015/EU