Product datasheet

FIL35



E24D	E224N		2830NW
LOIL	E2241V	IUUI	-oouiyyy

FIL35 REC 2240 5920 WW OPAL WH.

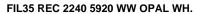
Description: Matte white RAL 9010 Finish: Installation: Recessed **TECHNICAL SPECIFICATIONS:** Light output: 3.416 lm °K: 3000 Plum: 36W CRI: 80 Efficacy: 94,9 lm/w MacAdam: 3 Type: MID POWER LED Power Supply: 220-240V 50/60Hz LED Lifetime: 70.000 L80 B10 (Ta=25°C) Gear: Electronic Power: 32W

Light output tolerance +/- 10%



FIL35



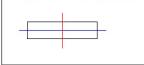


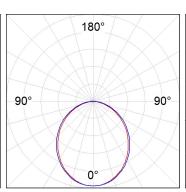



PHOTOMETRIC DATA:

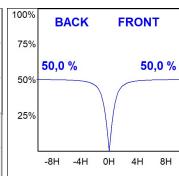
 $F31RE224MOOP830NW \\ \eta = 100\% \\ Imax = 389 \ cd/klm \\ UTE: \ 1,00E$

CIE: 49 80 97 100 100









Product datasheet

FIL35



ACCESORIES:

Assembly



Product code:

F3COX/MMB

Description:

FIL 35 ACC. COVER X/MM BK.

Product code:

F3COX/MMG

Description:

FIL 35 ACC. COVER X/MM GR.



Product code:

Description:

F3COX/MMW FIL 35 ACC. COVER X/MM WH.