FIL35



F31RE168MOOP830DW

- FIL35 REC 1680 4440 WW OPAL DALI WH.

Description:



Finish: Matte white RAL 9010

Installation: Recessed

TECHNICAL SPECIFICATIONS:

 Light output:
 2.562 lm
 %:
 3000

 Plum:
 25,2W
 CRI:
 80

 Efficacy:
 101,7 lm/w
 MacAdam:
 3

 Type:
 MID POWER LED
 Power Supply:
 220-240V 50/60Hz

 LED Lifetime:
 70.000 L80 B10 (Ta=25°C)
 Gear:
 Adjustable DALI

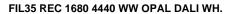
Power: 22W

Light output tolerance +/- 10%

EPD

FIL35





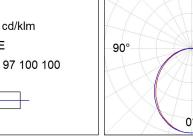
180°

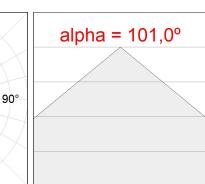


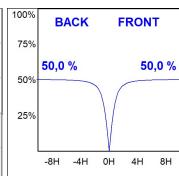
PHOTOMETRIC DATA:

F31RE168MOOP830DW η = 100% Imax = 389 cd/klm UTE: 1,00E

CIE: 49 80 97 100 100







Product datasheet

FIL35



ACCESORIES:

Assembly



Product code:

F3COX/MMB

Description:

FIL 35 ACC. COVER X/MM BK.

Product code:

F3COX/MMG

Description:

FIL 35 ACC. COVER X/MM GR.



Product code:

Description:

F3COX/MMW FIL 35 ACC. COVER X/MM WH.