## FIL35



## F31RE168MOOC840NW

FIL35 REC 1680 4440 NW OP COMF WH. Description: Matte white RAL 9010 Finish: Installation: Recessed **TECHNICAL SPECIFICATIONS:** Light output: 2.445 lm °K: 4000 Plum: 25,2W CRI: 80 Efficacy: 97 lm/w MacAdam: 3 UGR: <19 Power Supply: 220-240V 50/60Hz Type: MID POWER LED Gear: Electronic LED Lifetime: 70.000 L80 B10 (Ta=25°C)

Light output tolerance +/- 10%

22W

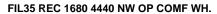
**EPD** 

Power:

Data according to regulations 2019/2020/EU and 2019/2015/EU

## FIL35

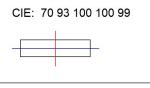


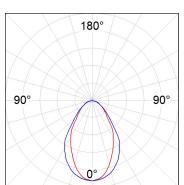





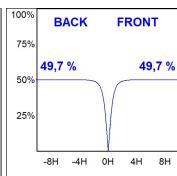
#### **PHOTOMETRIC DATA:**

F31RE168MOOC840NW η = 99% Imax = 693 cd/klm UTE: 0,99C









## **Product datasheet**

## FIL35



# ACCESORIES:

# Assembly



Product code:

F3COX/MMB

Description:

FIL 35 ACC. COVER X/MM BK.

Product code:

F3COX/MMG

Description:

FIL 35 ACC. COVER X/MM GR.



Product code:

Description:

F3COX/MMW FIL 35 ACC. COVER X/MM WH.