Product datasheet

FIL35



E24 D	E1681	MOO	0001	NIC
LOIR		יטטוי	Lost	JNG

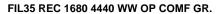
FIL35 REC 1680 4440 WW OP COMF GR.

Description: Finish: Gloss grey Installation: Recessed **TECHNICAL SPECIFICATIONS:** Light output: 2.357 lm °K: 3000 Plum: 25,2W CRI: 80 Efficacy: 93,5 lm/w MacAdam: 3 UGR: <19 Power Supply: 220-240V 50/60Hz Type: MID POWER LED Gear: Electronic LED Lifetime: 70.000 L80 B10 (Ta=25°C) Power: 22W Light output tolerance +/- 10%



FIL35

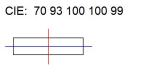


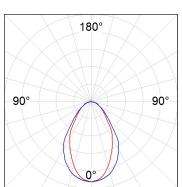





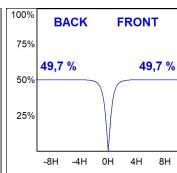
PHOTOMETRIC DATA:

F31RE168MOOC830NG η = 99% lmax = 693 cd/klm UTE: 0,99C









Product datasheet

FIL35



ACCESORIES:

Assembly



Product code:

F3COX/MMB

Description:

FIL 35 ACC. COVER X/MM BK.

Product code:

F3COX/MMG

Description:

FIL 35 ACC. COVER X/MM GR.



Product code:

Description:

F3COX/MMW FIL 35 ACC. COVER X/MM WH.